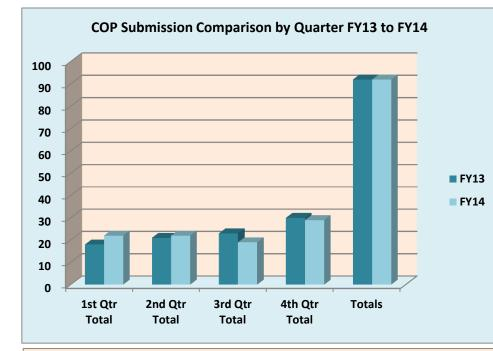
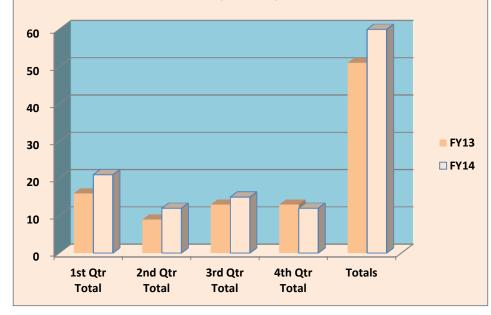
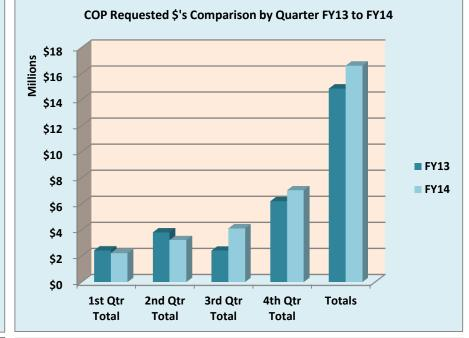
## THE UNIVERSITY OF NEW MEXICO HEALTH SCIENCES CENTER COLLEGE OF PHARMACY, RESEARCH ADMINISTRATION CONTRACT AND GRANT PROPOSAL ACTIVITY FISCAL YEAR 2014

	SUBMITTED					AWARDED			
	FY13	FY13	FY14	FY14		FY13	FY13	FY14	FY14
	#	Amount	#	Amount		#	Amount	#	Amount
July	8	1,276,674	7	774,151	July	6	211,895	4	657,592
August	4	388,655	5	368,878	August	4	1,091,487	7	1,022,895
September	6	760,353	10	1,079,785	September	6	595,327	10	1,868,064
1st Qtr Total	18	\$2,425,682	22	\$2,222,814	1st Qtr Total	16	\$1,898,709	21	\$3,548,551
October	7	1,698,829	14	1,346,746	October	4	1,531,976	5	281,822
November	7	580,313	3	328,836	November	2	41,750	6	224,193
December	7	1,533,998	5	1,552,351	December	3	309,502	1	198,105
2nd Qtr Total	21	\$3,813,140	22	\$3,227,933	2nd Qtr Total	9	\$1,883,228	12	\$704,120
January	9	1,155,156	9	949,687	January	5	491,233	4	41,768
February	12	1,170,614	4	534,233	February	4	514,572	3	790,996
March	2	90,299	6	2,633,566	March	4	117,500	8	846,356
3rd Qtr Total	23	\$2,416,069	19	\$4,117,486	3rd Qtr Total	13	\$1,123,305	15	\$1,679,120
April	5	298,091	7	2,903,904	April	2	18,040	1	241,189
Мау	7	2,475,690	6	1,851,848	Мау	4	311,351	2	14,200
June	18	3,427,634	16	2,287,938	June	7	377,627	9	1,675,393
4th Qtr Total	30	\$6,201,415	29	\$7,043,690	4th Qtr Total	13	\$707,018	12	\$1,930,782
Totals	92	\$14,856,306	92	\$16,611,923	Totals	51	\$5,612,260	60	\$7,862,573
	··								
% Change in Count of					% Change in Count of				
Submissions			0%		Submissions			18%	
% Change in \$'s				12%	% Change in \$'s				40%



COP # of Awards Comparison by Quarter FY13 to FY14





COP Awarded Dollar Comparison by Quarter FY13 to FY14 \$8 \$7 \$7 \$6 **\$5** \$4 FY13 \$3 **FY14** \$2 \$1 **\$0** 1st Qtr 2nd Qtr 3rd Qtr 4th Qtr Totals Total Total Total Total