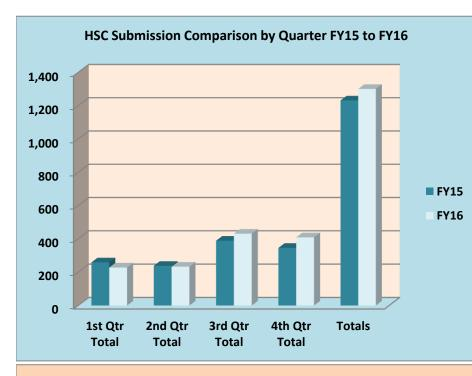
THE UNIVERSITY OF NEW MEXICO HEALTH SCIENCES CENTER HEALTH SCIENCES CENTER, RESEARCH ADMINISTRATION CONTRACT AND GRANT PROPOSAL ACTIVITY FISCAL YEAR 2016

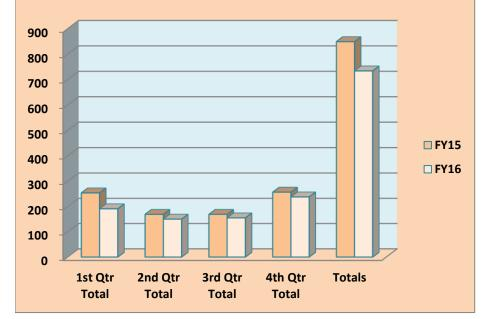
	SUBMITTED					
	FY15	FY15	FY16	FY16		
	# Amount		# Amount			
July	100	18,775,784	3	2,138,469		
August	62	10,216,907	123	16,049,045		
September	97	20,363,766	102	30,893,082		
1st Qtr Total	259	\$49,356,457	228	\$49,080,596		
October	102	24,089,589	117	31,553,547		
November	81	11,087,139	61	13,811,814		
December	55	12,635,801	55	9,189,179		
2nd Qtr Total	238	\$47,812,529	233	\$54,554,540		
January	97	23,124,441	115	57,860,035		
February	192	51,316,326	201	87,537,380		
March	100	13,120,335	115	88,691,968		
3rd Qtr Total	389	\$87,561,102	431	\$234,089,383		
April	94	29,285,995	134	64,198,875		
Мау	106	31,532,518	131	84,819,747		
June	146	33,896,520	144	68,387,543		
4th Qtr Total	346	\$94,715,033	409	\$217,406,165		
Totals	1,232	\$279,445,121	1,301	\$555,130,684		
% Change in Count of Submissions			6%			
% Change in \$'s				99%		

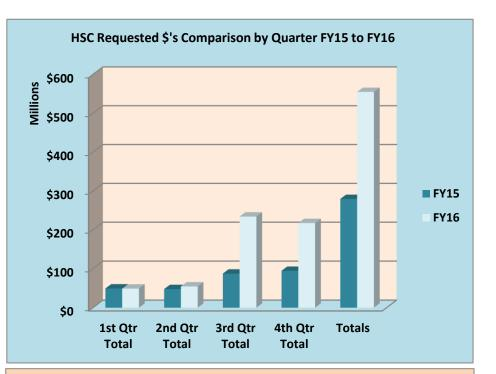
	AWARDED						
	FY15	FY15	FY16	FY16			
	#	# Amount		# Amount			
July	74	12,011,462	1	93,000			
August	81	17,290,428	120	27,105,609			
September	99	23,328,296	70	24,908,254			
1st Qtr Total	254	\$52,630,186	191	\$52,106,863			
October	66	12,027,468	62	12,258,617			
November	53	8,911,512	51	6,601,995			
December	50	6,462,660	37	8,152,496			
2nd Qtr Total	169	\$27,401,640	150	\$27,013,108			
January	51	9,883,753	41	5,197,364			
February	46	4,775,259	46	6,233,508			
March	72	7,987,131	68	9,981,412			
3rd Qtr Total	169	\$22,646,143	155	\$21,412,284			
April	66	9,466,261	69	7,967,598			
Мау	62	15,232,502	62	16,689,097			
June	129	33,376,838	107	39,813,099			
4th Qtr Total	257	\$58,075,601	238	\$64,469,794			
Totals	849	\$160,753,570	734	\$165,002,049			
% Change in Count of Submissions			-14%				
% Change in \$'s				3%			

*Comparing All Quarters



HSC # of Awards Comparison by Quarter FY15 to FY16





HSC Awarded Dollar Comparison by Quarter FY15 to FY16

